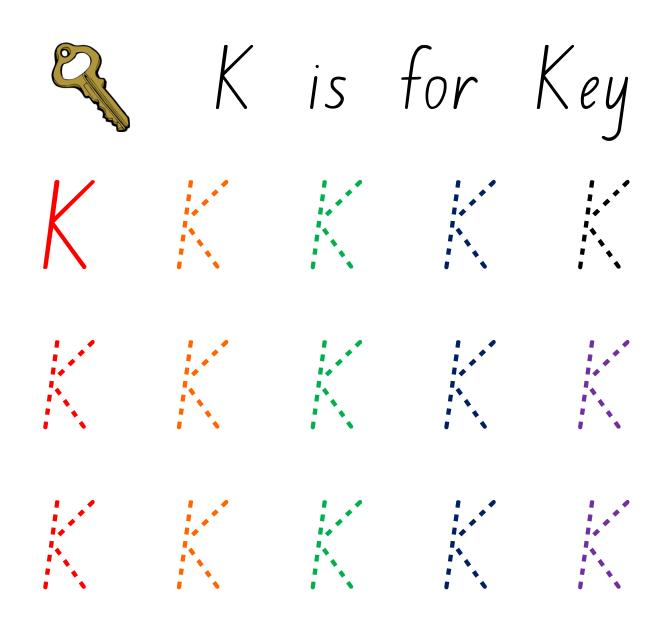



Tracing Letters




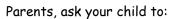


Tracing Letters





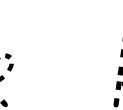




- Trace the letters
- Look at the pictures and find the odd word out

















kangaroo







<u>k</u>oala



robot





This worksheet gives your child an awareness of the concept of silent k.

Parents, ask your child to:

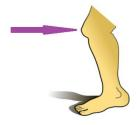
- Read each of the words
- Note that in 'kn' the k is often silent, but that if another letter follows 'k' it makes its usual sound



<u>kn</u>ife



<u>k</u>angaroo



<u>kn</u>ee



<u>kn</u>ot



<u>kn</u>itting



<u>k</u>oala

